

SENECA COUNTY

JOB AND FAMILY SERVICES

Protective Services February 7, 2019

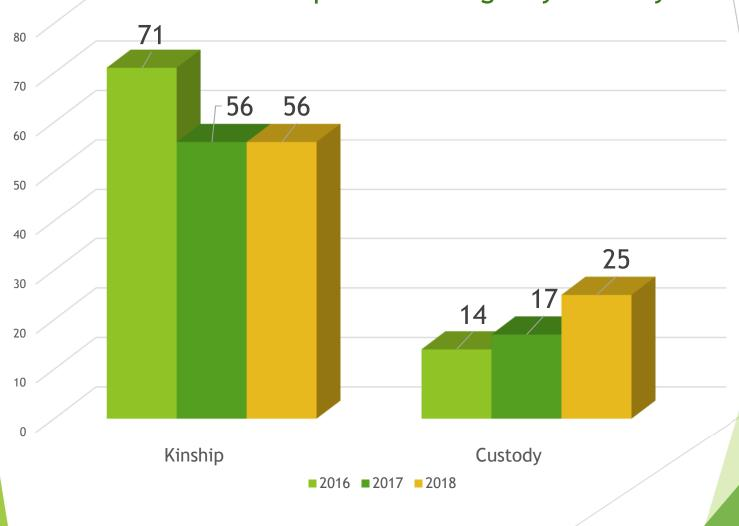
Kathy Oliver Beth Anway

Protective Services What we do....

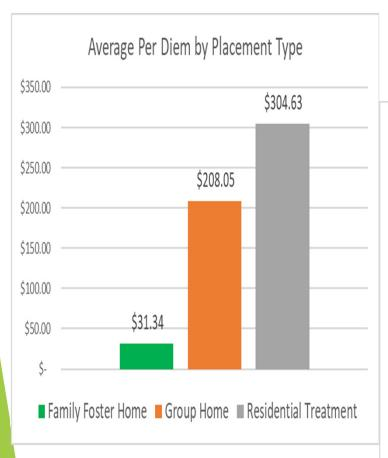
- Investigate allegations of child abuse & neglect
- Work with families to ensure child safety
- Collaborate with law enforcement during criminal investigations
- Petition court for orders of protection &/or removal from home
- Foster Care & Adoption Recruitment, Training, Licensing, & Processing
- Child Care Services (Licensing & Subsidized)
- Elder abuse, neglect, & exploitation investigations

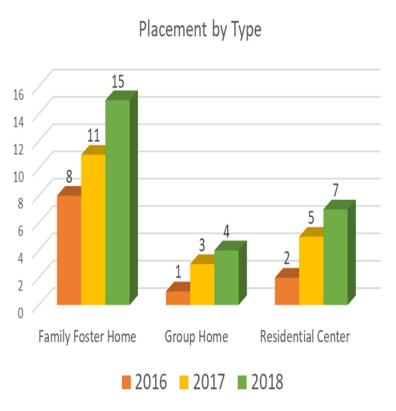
Protective Services





Placements By Type





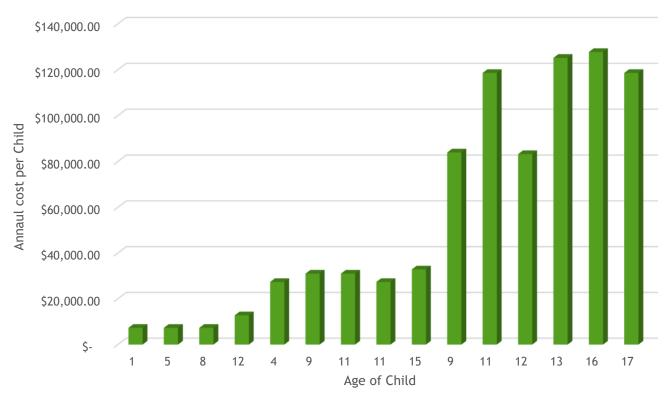
Protective Services History of Placement Costs



2018 Breakdown of Funding Local 17% Federal 42% State 41% Federal \$460,772 State \$448,051 \$187,743 Local

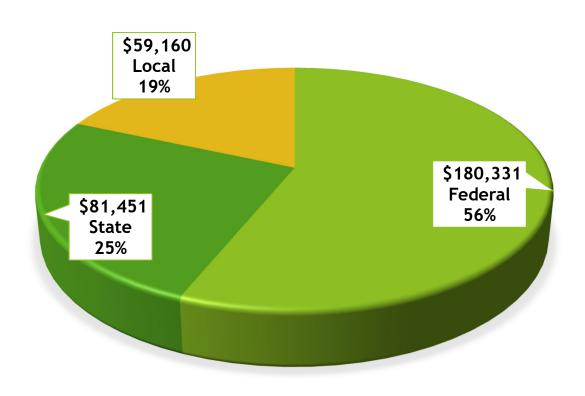
Protective Services

2018 Annual Costs per Foster Child



- Average per diem \$154
- Average child cost per year Over \$56,000
- Current highest per diem \$361 \$131,765 annually

Protective Services Adoption Assistance 2018



Total AA Paid out 2018 \$320,942 for 55 Kids

Protective Services Local Funding County Comparison

Area County Local Funding		
Received 2018		
Small	450,000	
Small	314,554	
Medium-Small	300,000	
Medium-Small	350,000	
Medium-Small	500,000	
Medium-Small	750,000	
Medium-Small	400,000	
Medium-Small	450,000	
Medium	619,000	
Medium	500,000	
Large	1,140,000	
Large	1,123,000	
Metro	5,400,000	

SCDJFS			
2008	\$	650,000	
2009	\$	785,000	
2010	\$	500,000	
2011	\$	500,000	
2012	\$	500,000	
2013	\$	200,000	
2014	\$	150,000	
2015	\$	-	
2016	\$	150,000	
2017	\$	-	
2018	\$	-	

Protective Services 2019 and beyond

 Anticipated Placement costs over \$1,000,000

Thank you!